

PRODUCT DATA SHEET

090924

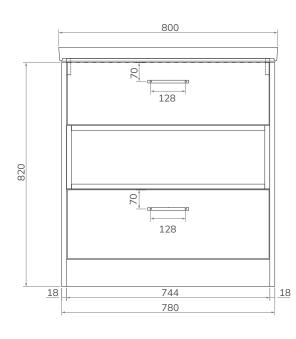
MALMÖ 80cm Floor Standing

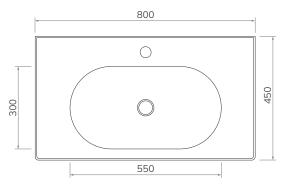
Two Drawer Vanity Unit with Oak Open Shelf

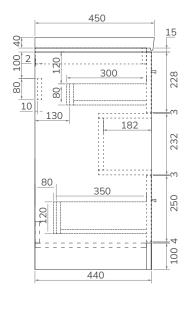
Ceramic Basin included Soft close mechanism - Tap not included

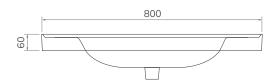
MATERIAL	Fascia, Drawer Fronts, Top, Bottom & Side Panels are constructed using 18mm MDF PU Lacquered Finish, Soft Close, Quick Release Metal Drawers – adjustable +/- 5mm
WEIGHT	54Kg
STANDARD	Washbasin – EN14688, DOP-SON-002/19 Unit – FSC Certified
FIXINGS	Metal Hangers - Fixing kit supplied











All measurements shown are in millimetres. Drawing sizes are not to scale. Measurement accuracy ±5mm. SONAS Bathrooms reserves the right to make changes and/or modifications to products and specifications without prior notice.